

MURS440 thur MURS460

CREATEK Microelectronics

Surface Mount Ultrafast Plastic Rectifier in DO-214AB/SMC

Features

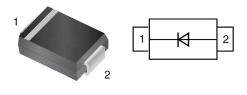
- Glass passivated pellet chip junction
- Ideal for automated placement
- Ultrafast reverse recovery time
- Low switching losses, high efficiency
- High forward surge capability

Mechanical Data

- Case: JEDEC DO-214AB(SMC)(molded plastic) Lead free; RoHS compliant
- Molding Compound Flammability Rating: UL 94 V-0
- **Terminals:** High temperature soldering guaranteed: 260 °C/10 sec. at terminals

Absolute Maximum Ratings

Ratings at 25 °C, ambient temperature unless otherwise specified



Applications

For use in high frequency rectification and freewheeling application in switching mode converters and inverters for consumer, computer, and telecommunication.

Parameter			Symbol	MURS440	MURS460	Unit
Device marking code				MURS440	MURS460	
Maximum repetitive peak reverse voltage			V _{RRM}	400	600	V
Maximum RMS voltage			V _{RWM}	280	420	V
Maximum DC blocking voltage			V _{DC}	400	600	V
Maximum average forward rectified current			I _{F(AV)}	4.0		А
Peak forward surge current 8.3 ms single half sine-wave superimposed on rated load			I _{FSM}	100		А
Operating junction and storage temperature range			TJ, T _{STG}	-55 to +150		°C
Maximum instantaneous forward voltage	I _F = 4.0 A	T _J = 25 °C	V _F ⁽¹⁾		1.28	V
Maximum instantaneous reverse current		T _J = 25 °C	I _R ⁽¹⁾	5		μA
at rated DC blocking voltage		T _J = 125 °C		100		
Maximum reverse recovery time	$I_F = 0.5 \text{ A}, I_R = 1.0 \text{ A}, I_{rr} = 0.25 \text{ A}$		t _{rr}	50		ns
Typical thermal resistance (Note 1)			Reja		65	°C /W
Type junction capacitance	VR=4.0V,f=1MHz		Сл	150		pF

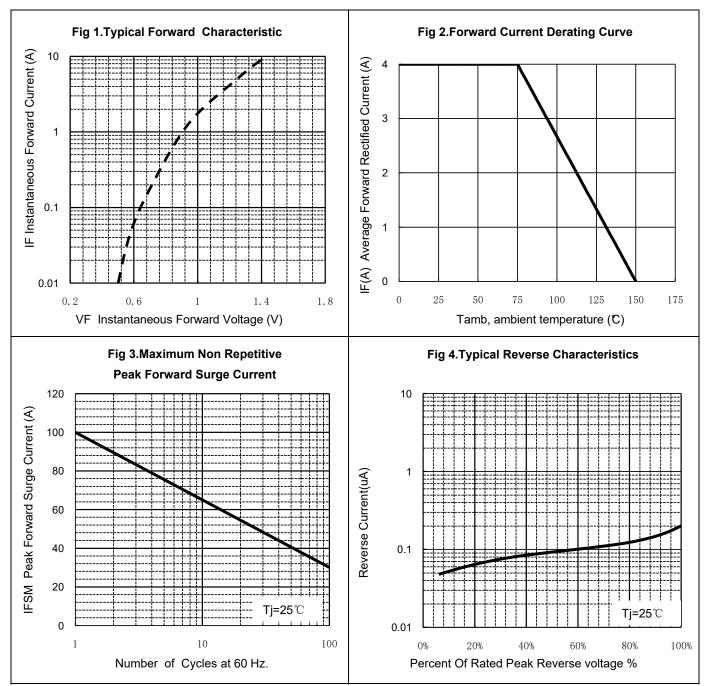
Note

⁽¹⁾ Thermal resistance from junction to ambient at 0.375" (9.5 mm) lead length, PCB mounted.

[¤]**@**REATEK

MURS440 thur MURS460

CREATEK Microelectronics



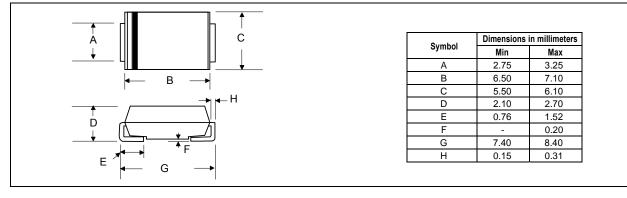
Typical Characteristics (T_{amb} = 25 °C unless otherwise specified)



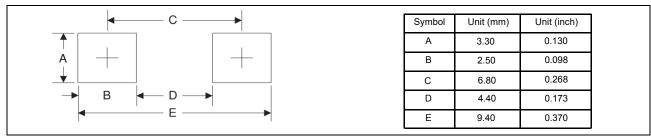
MURS440 thur MURS460

CREATEK Microelectronics

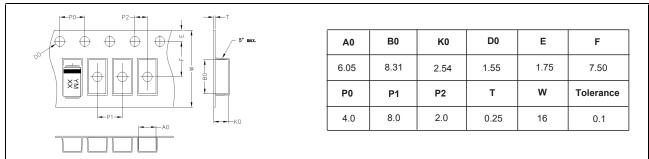
Package Dimensions



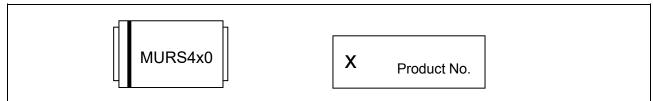
PAD Dimensions



Packing Information



Marking



Ordering information

Order code	Package	Packaging option	Base quantity	Packaging specification
MURS440 thur MURS460	DO-214AB/SMC	Tape and reel	3000pcs / reel	EIA STD RS-481

Revision history

Date	Revision	Changes
23-May-2016	1.0	Initial release

[¤]**@**REATEK

MURS440 thur MURS460

CREATEK Microelectronics

CAUTION / WARNING

Information in this document is believed to be accurate and reliable. However, CREATEK does not give any representations or warranties, expressed or implied, as to the accuracy or completeness of such information and shall have no liability for the consequences of use of such information.

Users should independently evaluate the suitability of and test each product selected for their own applications, and CREATEK assumes no liability whatsoever relating to the choice, selection or use of the CREATEK products and services described herein.

CREATEK reserves the right to change or update, without notice, any information contained in this publication; to change, without notice, the design, construction, processing, or specification of any product; and to discontinue or limit production or distribution of any product.

Information in this document supersedes and replaces all information previously supplied.

Products are not designed, authorized or warranted to be suitable for use in medical, military, aircraft, space or life support equipment, nor in applications where failure or malfunction of an CREATEK product can reasonably be expected to result in personal injury, death or severe property or environmental damage. CREATEK accepts no liability for inclusion and/or use of CREATEK products in such equipment or applications and therefore such inclusion and/or use is at the customer's own risk.

This document as well as the item(s) described herein may be subject to export control regulations. Export might require a prior authorization from national authorities.

Resale of CREATEK products with provisions different from the statements and/or technical features set forth in this document shall immediately void any warranty granted by CREATEK for the CREATEK product or service described herein and shall not create or extend in any manner whatsoever, any liability of CREATEK.

CREATEK expressly disclaims all implied warranties regarding the information contained herein, including, but not limited to, any implied warranties of merchantability or fitness for a particular purpose. CREATEK only obligations are those in the CREATEK Standard Terms and Conditions of Sale and in no case will CREATEK be liable for any incidental, indirect, or consequential damages arising from the sale, resale, use, or misuse of its products.

Specifications are subject to change without notice © Copyright 2009,CREATEK Microelectronics CREATEK® is a registered trademark of CREATEK Microelectronics All rights reserved